

HOW TO ACTIVATE A GEN MOBILE SIM CARD ON **EPAY** - PINK NETWORK -










WHAT YOU'LL NEED:

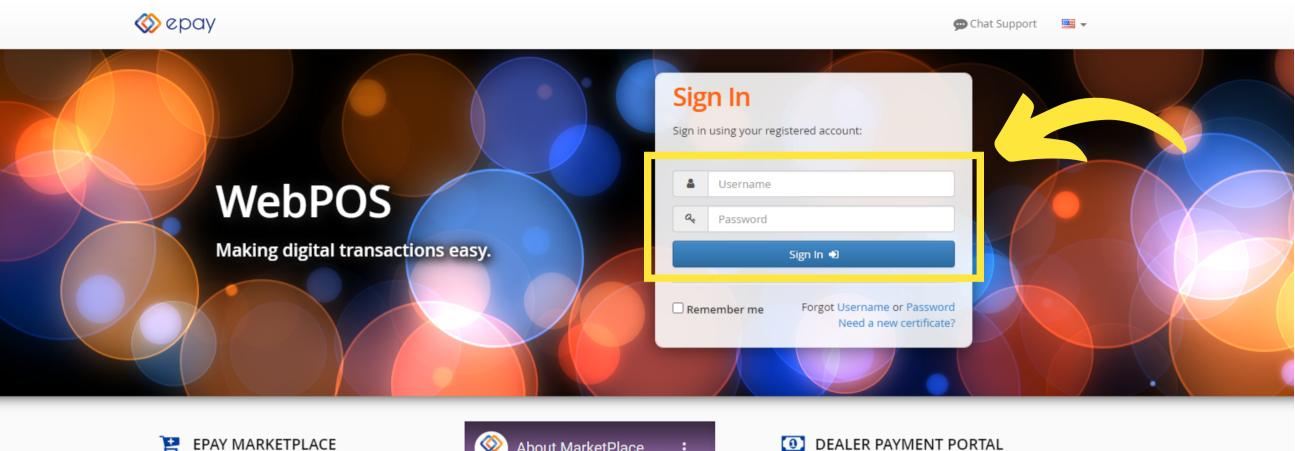


Pink Network SIM card

(Make sure you are using the red Gen Mobile SIM card with a Pink dot on the back)

IMEI number of the phone you will be activating





The epay Marketplace provides quick and easy access to order wireless handsets and SIM inventory right from WebPOS, with free shipping included on all orders!



products!



REVOLUTIONARY POS SYSTEM

WebPOS is one of the most widely used browser-based payment processing solutions in the market today and has just been updated with a new look and a state-ofthe-art, user-friendly interface.

SUPERFAST TRANSACTIONS

Coupling processing power and broadband speeds, WebPOS offers the perfect solution to businesses making payment processing faster, more reliable and cost effective.

INTELLIGENT REPORTING

With additional new real-time reporting capabilities, the latest version of WebPOS will make it easier than ever to reconcile your payments with your point of sale system and commission reporting.

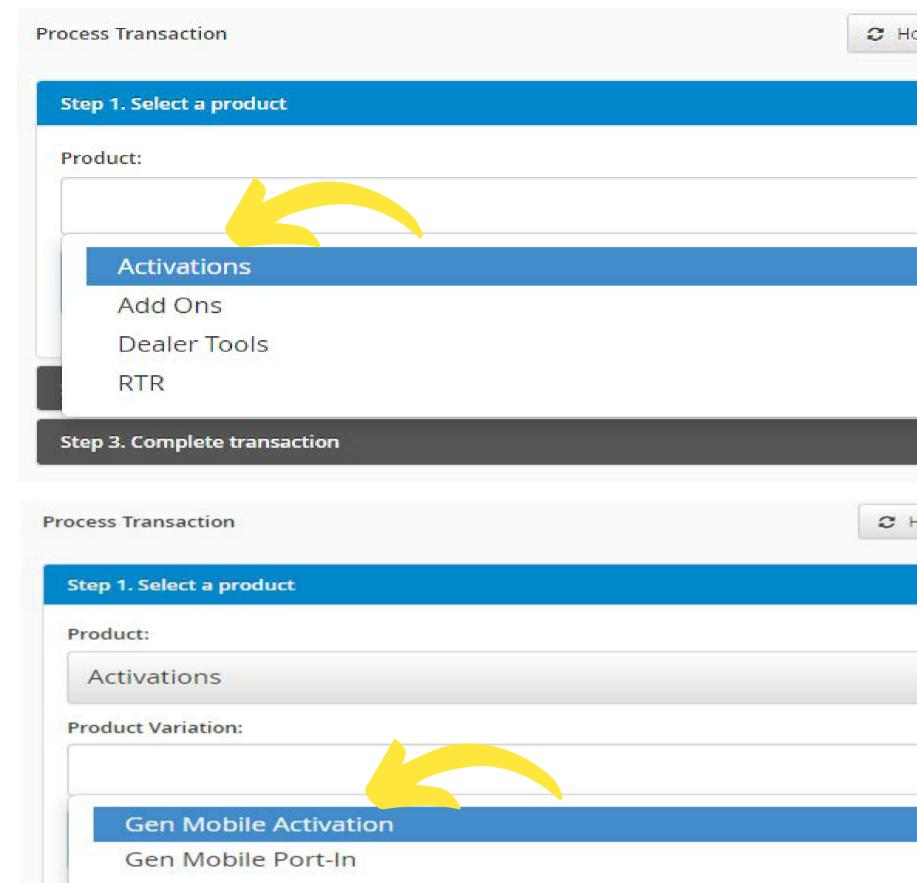
STEP 1: Go to **https://epaywebpos.epayworldwide.com** and login using your business credentials

DEALER PAYMENT PORTAL

With epay Dealer Payment Portal, you now have an easy way to load funds onto your epay account via debit card - allowing you to instantly sell more prepaid

Sale Sale	Transactions	Resources 🔻				Balance \$	User
Category:							
All		Products					Grid View
RTR		Company:	•				
Wireless PIN		company.					
Activations							
International Top-	Up			vfinity	diah	likevvize.	••••
Cash Load		boort	GGENMOBILE	xfinity Prepaid Service	dish	Formerly Known as	sling
Long Distance		mobile"					
Handset Leasing	5	Boost Mobile	Gen Mobile	Comcast	Dish Network	likewize Device Pro	Sling TV
Bill Payment							
Non Financial Servi	ces						
Gift Cards and Pir	าร	verizon ⁄	SAT&T prepaid		T··Mobile·		Lycamobile
		Verizon Wireless	AT&T Prepaid	Ultra Mobile	T-Mobile	Ultra Flex	Lyca Mobile

STEP 2: On the Home Page under Products, select Gen Mobile



STEP 3: Under the Product drop down, select Activations then Gen Mobile Activation

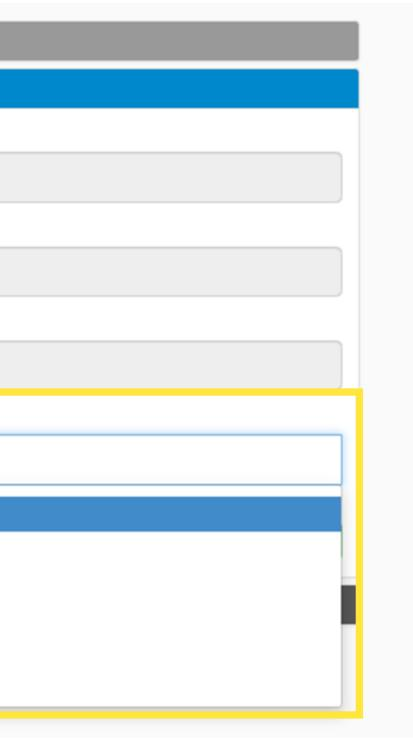
ome	€ 1	Previous !	Step	Next Ste	p 🔸	
					-	
Home	*	Previous	s Step	Next S	tep 🗲	
				13	× -	

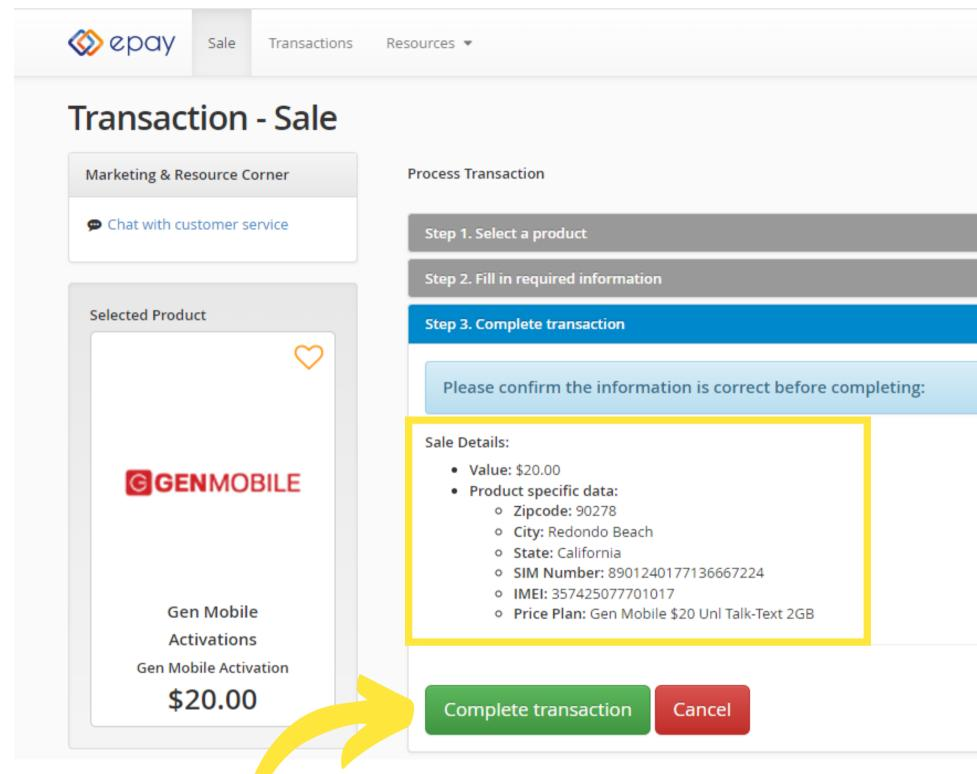
🚫 epay	Sale	Transactions	Resources 👻	Balance User
🗭 Chat with cu	stomer se	ervice	Step 1. Select a product	
Selected Produ	lct	\heartsuit	Step 2. Fill in required information Zipcode *	
GGE	NMO	·	SIM Number * # IMEI *	
Act Gen Mo	n Mobile tivations bile Activ 0.00	5	Price Plan *	

STEP 4: Fill in the customer's information and click **Continue**

Chat with customer service	Step 1. Select a product
	Step 2. Fill in required information
Selected Product	Zipcode *
	SIM Number *
	#
GGENMOBILE	IMEI *
Gen Mobile	Price Plan *
Activations Gen Mobile Activation	
\$0.00	Gen Mobile \$10 300 Talk-Text 1GB PNK
	Gen Mobile \$10 Unl Talk-Text PNK
	Gen Mobile \$15 Unl Talk-Text 1GB PNK
	Gen Mobile \$20 Unl Talk-Text 2GB PNK
	Gen Mobile \$25 Unl Talk-Text 3GB PNK
	Gen Mobile \$30 Unl Talk-Text 5GB PNK

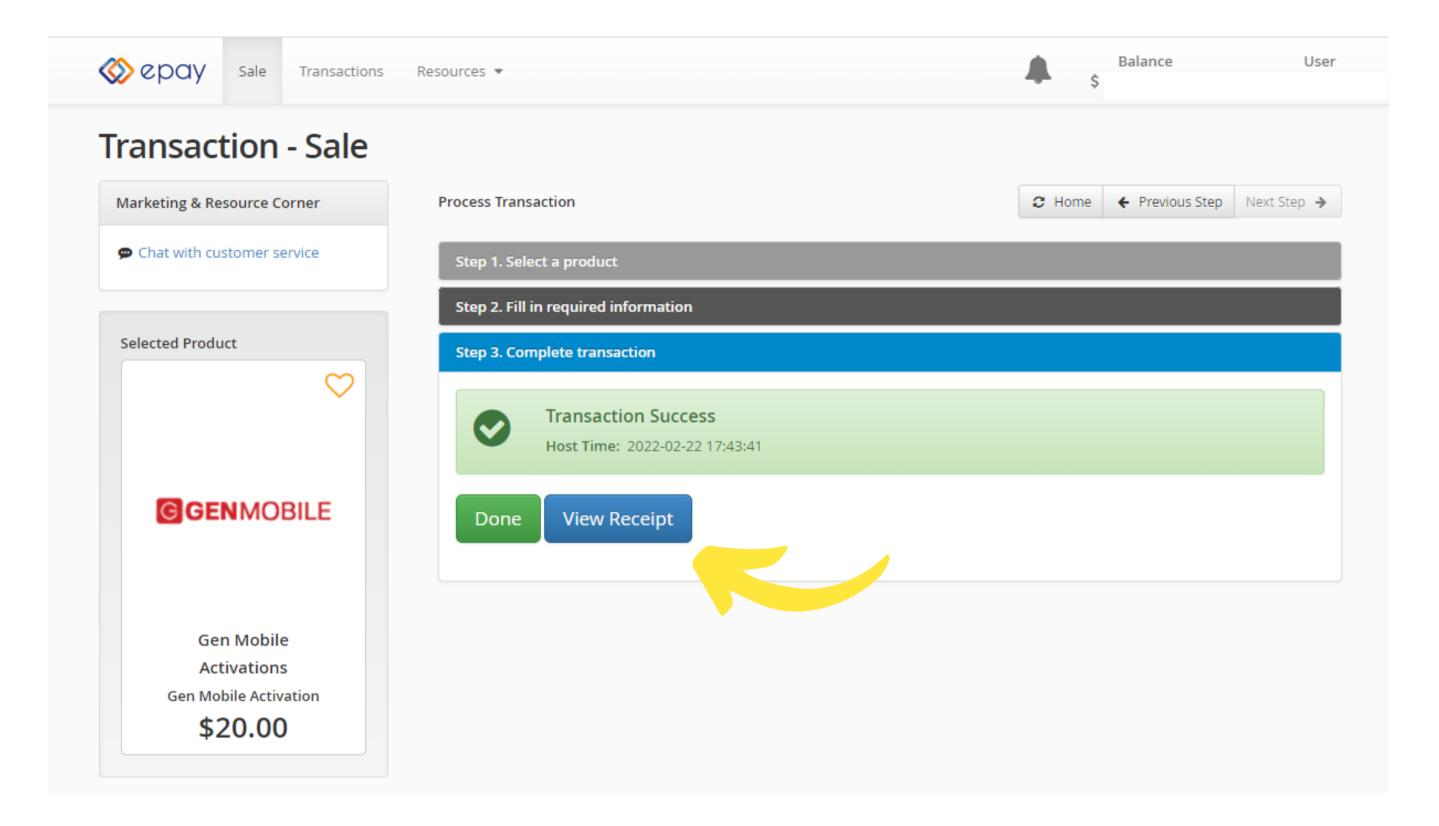
STEP 5: Under the Price Plan drop down, select the customer's desired **PINK** phone plan





STEP 6: Review all of the information for the customer is correct and click **Complete Transaction**

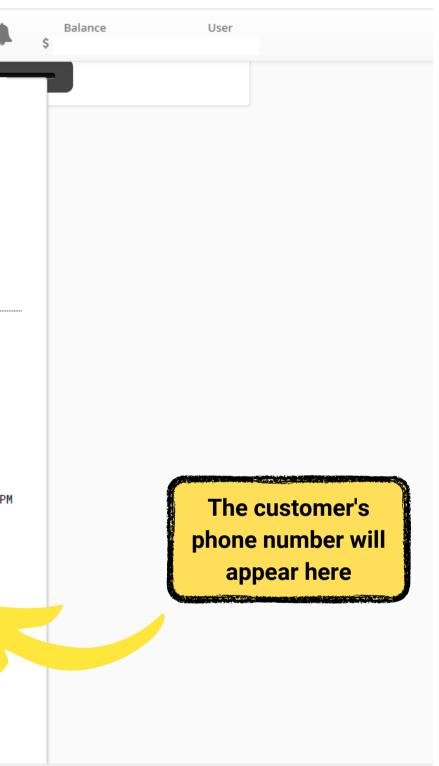
	▲ s	Balance	User
		 Brouious Stop 	Novt Stop
	C Home	← Previous Step	Next Step 🤿
:			



STEP 7: Once the activation is complete, click **View Receipt**

GENMOBILE	
Gen Mobile Activations Gen Mobile Activation \$20.00	GENMOBILE
	Sprint Test Store #1 3500 College Boulevard Leawood, KS 66211 8009839385
Pro Pro Sal Sal Sal	rminal ID: 575325 oduct: Gen Mobile Activation oduct SKU/BarCode : 0843788053178 Le Date & Time : 2/22/2022 3:43:41 PM Le Amount : \$20.00 rvice Charge : \$0.00 tal Sale : \$20.00
Mob That Mob If y plea Cus (83)	structions bile Number: 4244588525 ank you for choosing Gen bile! you have any questions, ease contact the Gen Mobile stomer Care Team via phone at 83) 528-1380, via email at re@genmobile.com, or via live

STEP 8: Take a minute to review the receipt and capture the customer's phone number. Click **Print** at the top to print the receipt or **Done** to exit the transaction.



Sale Transaction	Resources 💌	Balance User
Transaction Histo	ry	
Date Range:	Transactions	⊞ Export
Start Date:	epay TXN I Termin Date Tim Clerk Product 000000000 575325 2/22/22 17:43 GenMobi » Gen Mobi.	bile Activations \$20.00
_		
Transaction		
Transaction	Transaction Details	
Details	epay TXN ID: 00000000015	
Details Receipt	epay TXN ID: 00000000015 TXID: 901009774	
		tion
Receipt	TXID: 901009774	tion
Receipt	TXID: 901009774 Product: Gen Mobile Activation - Gen Mobile Activation	
Receipt	TXID: 901009774 Product: Gen Mobile Activation - Gen Mobile Activation EAN: GENMOACT	
Receipt	TXID: 901009774 Product: Gen Mobile Activation - Gen Mobile Activation EAN: GENMOACT Amount: \$20.00	
Receipt	TXID: 901009774 Product: Gen Mobile Activation - Gen Mobile Activation EAN: GENMOACT Amount: \$20.00 Date: Tuesday, February 22, 2022	Gen Mobile
Receipt	TXID: 901009774 Product: Gen Mobile Activation - Gen Mobile Activation EAN: GENMOACT Amount: \$20.00 Date: Tuesday, February 22, 2022 Time: 5:43 PM	

etails	epay TXN ID:	0000000015
eceipt	TXID:	901009774
efund	Product:	Gen Mobile Activation - Gen Mobile Activation
	EAN:	GENMOACT
	Amount:	\$20.00
	Date:	Tuesday, February 22, 2022
	Time:	5:43 PM
	Terminal:	575325
	Store:	575325
	Location:	

STEP 9: Click the **Transaction** tab on the Home Page to view your transaction history. Click on the epay TXN ID number to view the details, receipt, and refund.



CONGRATULATIONS!

YOUR CUSTOMER IS NOW ACTIVATED ON **EPAY**

Dealer Support Line: **1 (833) 436-6624** (PIN/Password of customer required)

Dealer Support Email: gmdealer@dish.com

Web Chat with us at **genmobile.com/pages/dealer-support**

Office Hours: 7:00am - 5:30pm PST

